



Smoking Prevalence Tracker 2019 Infographic

(This information relates to data collected in the months of March, June, September and December 2019)

Survey carried out by Ipsos MRBI on behalf of the HSE

Headline Data

Smoking Prevalence: 17.1%

E Cigarette Use: 6.3%

Roll Your Own (RYO):

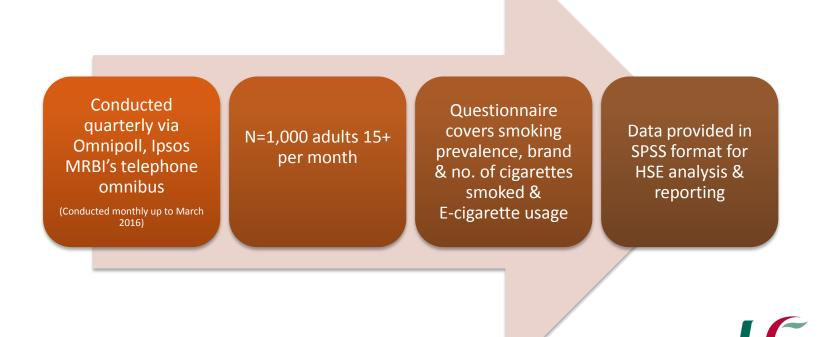
30.5%

(% of Smokers using RYO)



Smoking Prevalence Tracker - Methodology Tracker Commenced in July 2002

(Conducted monthly up to March 2016, now quarterly; results relate to surveys conducted in March, June, Sept. & December 2019)



Feidhmeannacht na Seirbhíse Sláinte Health Service Executive

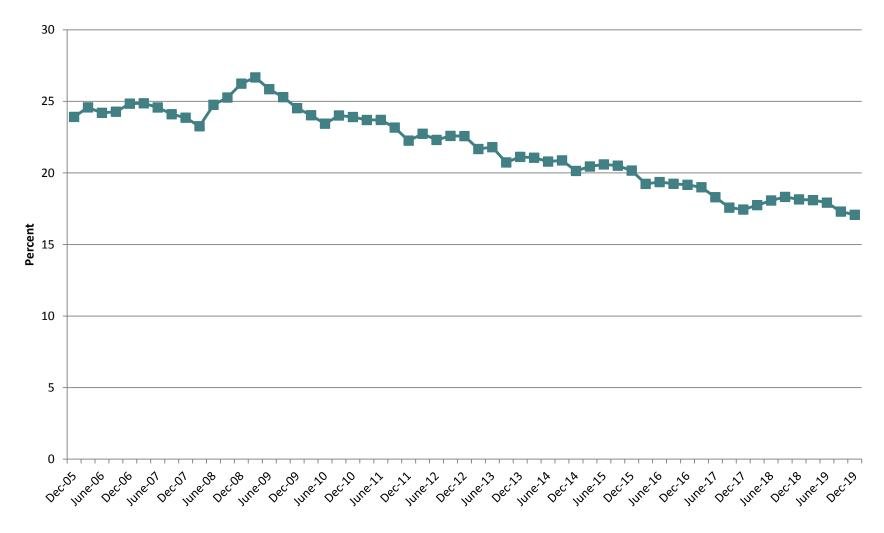


Differences in HSE Tracker and Healthy Ireland Smoking Prevalence Surveys

- The tracker survey is a smaller survey: (n=4000) taken quarterly whereas Healthy Ireland (HI) samples over 7,500 people annually.
- The tracker is a telephone survey whereas HI is a face to face household survey.
- The questions on smoking prevalence are slightly different (smoke one or more weekly in tracker whereas daily or occasionally in the Healthy Ireland survey).
- The tracker has been undertaken since 2002 whereas the Healthy Ireland survey started in 2015.
- Both surveys indicate an underlying downward trend in smoking prevalence, as indicated in Figure 1 for the tracker below:



Figure 1: Trend in smoking prevalence to 2019



Source: HSE Tracker Survey

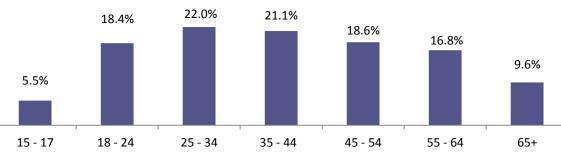


Cigarette Smoking Prevalence

Q.1 Do you smoke one or more cigarettes each week, whether packaged or roll your own?

Smoke one or more cigarettes each week? **Smokers** Yes 17.1% **Age Group** No 82.9% 5.5%

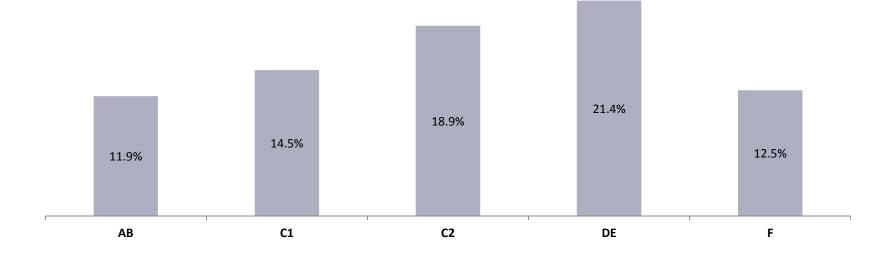






Cigarette Smoking Prevalence by Socio-Economic Group

Q.1 Do you smoke one or more cigarettes each week, whether packaged or roll your own?



Socio-Economic Group

Smoking prevalence is highest amongst those in the DE and C2 socio-economic groups, with those in the AB & F categories being least likely to smoke. Social Class Categorisation Source: AIMRO Standard Guide for Social Class – Further details available on HSE website

Base: All Respondents 2019: 4000